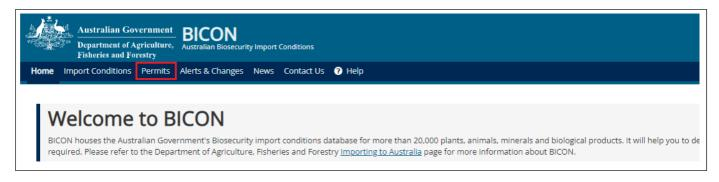


How do I search for an application?

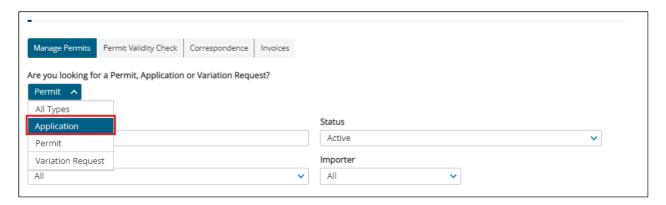
This task card demonstrates how to search for and view your applications when you have a registered account in BICON.

Searching for an application via Permits Workspace

Once logged in to your account, select the **Permits** tab from the top menu on the home screen.

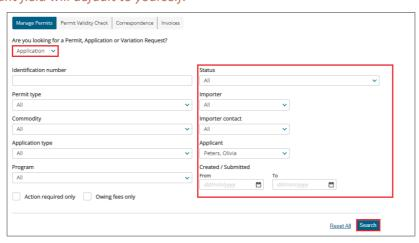


From the dropdown list under Are you looking for a Permit or Application? select Application.



You will be presented with additional search filters. Populate the **Status, Importer and Importer Contact** fields as desired, then select **Search.**

Note: The Applicant field will default to yourself.







The search results will include applications matching your search criteria. To view an application, select the application ID **blue hyperlink.**

Application ID	Created	<u>Importer</u>	Importer Contact	Applicant	Application Type	Status	Permit Type(s)
0008023107	12/04/2023	SIMPSON, BART	Simpson, BART	Peters, Olivia	New	Accepted	Dairy
0008023087	12/04/2023	SIMPSON, BART	Simpson, BART	Peters, Olivia	New	Accepted	Dairy
0007662475	07/12/2022	SIMPSON, BART	Simpson, BART	Peters, Olivia	New	Withdrawn	Cat or dog; Cat or dog; Cat or read more
0007662430	07/12/2022	SIMPSON, BART	Simpson, BART	Peters, Olivia	New	Finalised	Cat or dog; Cat or dog; Cat or read more

From here you may also **Copy, Submit** or **Delete** Applications.

